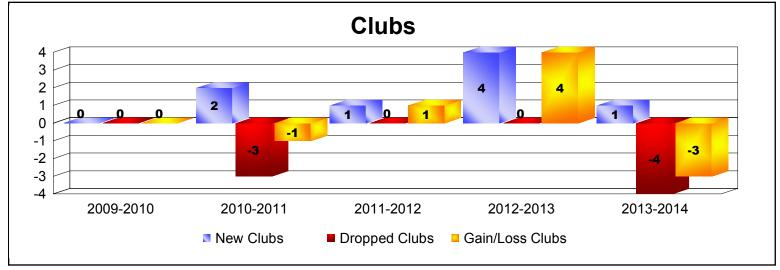
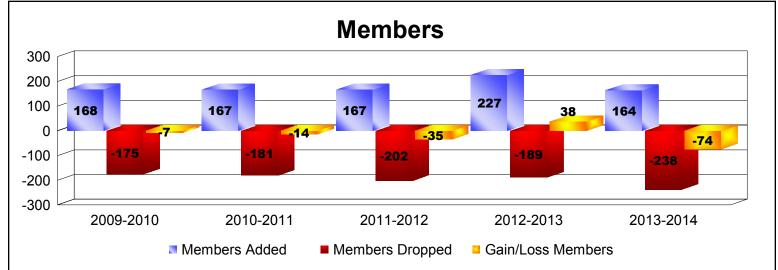
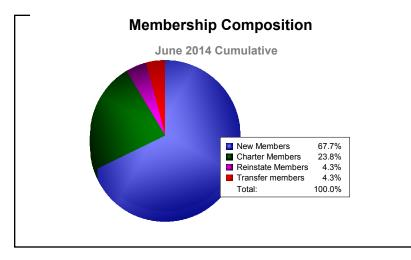
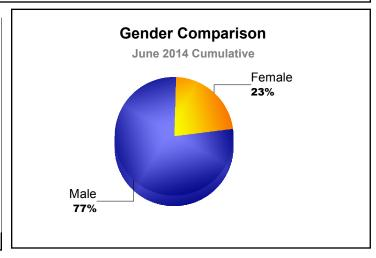
District 26 M3 As of June 2014 Cumulative

Year	New Clubs	Dropped Clubs	Gain/ Loss Clubs	New Members	Charter Members	Reinstate Members	Transfer Members	Total Member Added	Total Members Dropped	Gain/ Loss Members
2009-2010	0	0	0	133	0	27	8	168	-175	-7
2010-2011	2	-3	-1	109	48	2	8	167	-181	-14
2011-2012	1	0	1	117	37	8	5	167	-202	-35
2012-2013	4	0	4	118	101	4	4	227	-189	38
2013-2014	1	-4	-3	111	39	7	7	164	-238	-74
Average	2	-1	0	118	45	10	6	179	-197	-18









MBR0065 Page 1 of 1 9/2/2014 12:31:14PM